

Water in balance

NeoFlow Pressure Regulating Valve



Co-developed with OFUI

NeoFlow PRV

Water in balance

GF Piping Systems NeoFlow allows intelligent balance, precise and optimized pressure management to create complete harmony within your water distribution network.

Without pressure management equipment, water distribution systems can be confronted with unnecessary mechanical stress which can only result in accelerated ageing and loss of performance. The relative reliability of existing pressure control valve prevents water utilities from optimizing their operation. The heavy maintenance routines imposed by the rather "antique" mechanical design increases cost of daily operation and the restricted flow range often creates nonoptimal pressure conditions, eventually resulting in dramatic failure in the drinking water supply. Conserve what is most precious. Create complete harmony in your water network.



NeoFlow Pressure Regulating Valve


Extremely accurate and stable pressure regulation under any flow conditions.

Water loss is preventable. Protect your water distribution network from excess pressure and reduce leakage rates and pipe bursts. NeoFlow is a state-of-the-art technology for a pressure management valve that can prevent your pipes over-pressurizing while delivering accurate, stable flow, and increased flow capacity to utilities. Thanks to compact and lightweight polymer body design, NeoFlow is up to nine times lighter and can decrease installation time by up to 40% compared to standard metal PRV.

Fully customizable, this intelligent valve is integrated to optimize pressure regulation in the most cost-efficient way. Available with an additional pre-fabricated integrated plug and play solution, the NeoFlow ensures long-lasting, hasslefree operation even in the tightest manholes.

It's time now to protect, manage and conserve what is most precious. It's time for water in balance.

Everything in balance

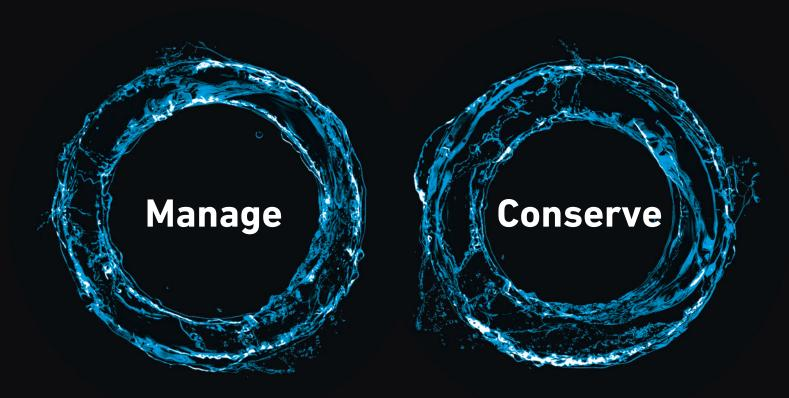


Water in balance

Protect your water distribution network from excess pressure and reduce leakages and pipe bursts with optimized pressure management.

Networks in balance

With intelligent balance, precision and control of water, the protection of network stability is accurately managed for water distribution utilities worldwide.



Costs in balance

Free engineers from time-consuming, labor intensive installations versus heavy ductile iron alternatives with a lightweight polymer solution, minimal maintenance and longer operational lifetimes.

Resources in balance

Pressure management reduces excess consumption, existing leakage and unnecessary mechanical stress. Water is conserved and network durability is improved.

Networks without compromise, turn challenges into opportunities

What is non-revenue water?



Due to the aging water distribution infrastructure, non-revenue water (NRW) is a major issue for water utility companies across the globe.

Highlighting impact of non-revenue water

Current data indicates that the majority of utilities have 20-50% water loss. It is estimated that water utilities around the globe lose up to USD 39 billion¹ per year due to non-revenue water.

Besides the direct cost of water loss, water utility companies also face indirect material costs such as energy consumption costs from pumping and financial penalties due to missed non-revenue water targets from the regulatory bodies as well as pressure from the public. Reducing non-revenue water is challenging for water utilities due to high cost construction of new asset network, complex underground asset systems, difficult repair tasks, traffic disruption and increasingly cumbersome leak detection technologies.

¹ Quantifying the global non-revenue water problem. Roland Liemberger/Alan Wyatt

- ² Reference document Good Practices on Leakage Management WFD CIS WG PoM
- ³ The Carbon Footprint of Water. Bevan Griffiths-Sattenspiel/Wendy Wilson
- 4 $\,$ Fossil CO_2 and GHG emissions of all world countries, European Union, 2019 $\,$
- ⁵ Anthropogenic influence on the drivers of the Western Cape drought 2015–2017

Challenges



Non-revenue water

126 billion cubic meters of non-revenue water is lost globally at a cost of USD 39 billion¹ to utility companies.



Pipe burst disruption

Water distribution utilities worldwide suffer serious water pipe failures every year, losing water and millions of dollars due to expensive emergency repair tasks and asset renewals as well as interrupting supply to end-customers and substantially harming the reputation of the water utility.



Low energy efficiency

Pumping and water treatment energy costs represent the highest operating expense after manpower. Beyond its financial impact, this contributes negatively to the reduction of CO₂ emission targets.



Water scarcity

Maintaining water security and overcoming drought events is increasingly difficult due to the rising impact of climate change. Extreme events are becoming more frequent in every part of the globe, even in mild climate regions.

Opportunities



Conserve water resources

Ensure sustainable conservation of precious water resources by implementing pressure management. Reducing system pressure by 20% reduces flow rates of existing non-revenue water leaks by 20%² and helps optimize leak detection, construction of new asset networks and disruptive repair tasks.



Decrease emergency repair cost and enhance renewal plans

Reducing pressure in networks by 25% means unnecessary mechanical stress is avoided and burst frequencies are reduced by up to 75%². Reduction in pipe bursts can also help defer some critical pipe renewals and increase overall end-customer satisfaction.



Increase sustainability impact

By reducing water loss, less water needs to be treated and pumped through the system. Consequently the energy needs can be decreased in an efficient way. In the US a 5% reduction of water leakage can save up to 225'000³ metric tons of CO₂ annually, the equivalent to the annual CO₂ emissions of 14'000 US citizens⁴.



Strengthen climate resilience

Due to climate change, the risk of a dramatic drought like the Day Zero scenario in Cape Town is now 3.3 times higher⁵. A sound non-revenue water strategy with intelligent use of pressure management can help mitigate this risk, creating a buffer by conserving water.

USD39bn

is the estimated yearly global cost of non-revenue water to utility companies¹

75%

reduction in pipe bursts by decreasing excess pressure by $25\%^2$

5%

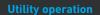
reduction of water leakage can save up to 225'000 metric tons of CO_2 annually^3

3.3x

higher risk of a dramatic drought due to climate change⁵

Beautifully designed


Smooth operator



With NeoFlow, water utilities can easily implement pressure control technology to benefit from a protected water network.

Versatile flow control

The axial flow design enables the valve to be fully operating at a 1% to 100% opening, delivering extreme precision and stability. 1



Application modifiable

Fully customizable to fit the most challenging installation conditions in the most cost-efficient way.

Less maintenance

The valve can be fully serviced in less than one hour due to its mechanical simplicity and low weight.

NeoFlow PRV

Compact, intelligent, and low maintenance



Smart valve

Integrated pilot valve to optimize pressure regulation and optional integrated equipment to monitor flow, and water quality.




No actuator stem or diaphragm

Significantly reduced complexity. Low maintenance requirements due to very simple design with few components and no elastomer diaphragm.



Axial flow

More accurate and very stable flow (down to zero), even at a small operating differential. Higher flow precision, also enabling pressure management in low pressure systems.





9X lighter than a standard metal PRV

5X more compact than a standard metal PRV

40%

less time to install than a standard metal PRV

Benefits

Lightweight polymer, heavyweight benefits

The output is what matters

Due to the innovative geometry, the valve regulates outlet pressure to be stable and reliable – regardless of whether the flow is very small, and the valve is only slightly open, or the flow is approaching the maximum value and the valve opens almost completely.

Advantages of compact design

The compact design offers advantages in logistics, handling and installation of the valve. Furthermore, when designing a new system, this advantage can be used to save valuable space. Existing systems can be upgraded by installing additional measuring instruments, without having to make changes to the piping system.



Space for measurement

Different monitoring and control devices can be connected via the interfaces on the valve body. Sensors provide the necessary information and actuators change the control parameters according to customer requirements. The axial flow geometry of the valve generates little turbulence, which is why a flow meter can be installed directly adjacent to the pressure regulating valve.

Versatile by design


Thanks to the wafer style design, the pressure control valve is perfectly suited to adapt to any situation and can be configured according to customer specifications. Thus, different connection technologies and unit systems can be implemented with one solution. The low weight of the valve makes handling easier and offers new possibilities for designing systems.



Technical information

Applying pressure

Pressure management technologies are widely considered as one of the most effective methods to reduce non-revenue water. They reduce the flow rates of existing leaks and limit unnecessary mechanical stress on the infrastructure, which eventually results in lower burst rates and prolonged asset life.



Pressure management

Pressure management is used to deliver the exact necessary pressure at every point of a water distribution system. This allows to reduce leakage as well as relieving mechanical stress and prevent further pipe bursts.

Pressure reducing valves

Pressure reducing valves can be used in water transportation or distribution, generally to protect the down-stream network against excessive pressure.

Tank level control

Valves can be used in water transportation, generally to manage the level of storage tanks with or without the help of a floating element inside the tank. This valve opens and closes at a predefined level. They should generally be associated with a pressure sustaining function.

Pressure sustaining valves

Pressure sustaining valves can be used in water transportation or distribution, generally to protect the upstream network against insufficient or even negative pressure.

Dimensions and Weights

DIM (mm)	Outer	Length	Height	Width	Weight
DN50 (2")	107	121	270	269	5
DN80	142	135	305	304	6
DN100 (4")	162	155	325	324	7
DN150 (6")	218	205	380	380	11
DN200 (8")	273	298	430	460	21
DN250 (10")	328	348	515	515	33
DN300 (12")	381	398	55	570	49

Performance and Sizing

DIM (mm)	Kv Values	Cv Values
DN50 (2")	30	35
DN80	73	84
DN100 (4")	130	150
DN150 (6")	266	308
DN200 (8")	565	653
DN250 (10")	773	894
DN300 (12")	1004	1161



··· Height

• Length

Application and Standards

Туре	Details	
Value Design	Axial Flow Design	
Max. inlet Pressure	16 bar	
Outlet Pressure Range	0.2 to 16 bar*	
Medium	Water	
Medium Temperature	0°C - 20°C**	
Flange Standard	Metric, ANSI	
Min. head lose	0.2 bar	
Standards	EN1074	

Materials

Component	Material	
Valve Body	POM-C	
Seat	POM-C	
Actuator/Piston	POM-C	
Sealing Matrerial	EPDM	
Components	Stainless Steel, Brass	

* Depending on pilot valve setup

 Pressure derating applies for temperatures >20°C, please contact your local GF expert



Next steps

In this brochure, you have received the most important information and technical details. But nothing replaces a personal conversation with an expert from GF Piping Systems.

It is all about your needs and how we can support you in your daily business challenges. If you have not already done so, make an appointment today. On the GF Piping Systems website, you will find specialized contact persons in your area. There you will also find further information on the product, including technical data sheets and operating instructions as well as relevant certificates and approvals.

- Appointment with an GF Piping Systems expert
- Advice on the benefits of the solution for you
- Information on reference applications
- Help with selection and calculations
- Support in all project phases

More information at:

gfps.com/neoflow

15 Water in balance NeoFlow PRV

Local support around the world

Visit our webpage to get in touch with your local specialist: **www.gfps.com/our-locations**



The information and technical data (altogether "Data") herein are not binding, unless explicitly confirmed in writing. The Data neither constitutes any expressed, implied or warranted characteristics, nor guaranteed properties or a guaranteed durability. All Data is subject to modification. The General Terms and Conditions of Sale of Georg Fischer Piping Systems apply.



700.671.705 GFDO_BR_00050a_EN (04.23) © Georg Fischer Piping Systems Ltd 8201 Schaffhausen/Switzerland, 2023